



Electrical Scale-up of Metallurgical Process

R. Schlanbusch,S. A. Halvorsen,S. Shinkevich,D. Gómez.

COMSOL Conference 18th of September 2014 Cambridge, UK



Outline



- Problem formulation
- Theory
- Model setup
- Simulation results
- Conclusions

Problem formulation



- Case: Study scale-up of generic metallurgical process for primary metal production
 - How is current distribution affected by changing the size of the geometry?
 - Change electrode system from 1 phase to 3 phase.



Current distribution governed by Maxwell's equations.

$$\vec{\nabla} \cdot \vec{B} = 0$$

$$\vec{\nabla} \cdot \vec{E} = \frac{\rho}{\varepsilon}$$

$$\vec{\nabla} \times \vec{E} + \frac{\partial \vec{B}}{\partial t} = 0$$

$$\vec{\nabla} \times \vec{B} - \frac{1}{c^2} \frac{\partial \vec{E}}{\partial t} = \mu \vec{J}$$



- Assumptions:
 - Harmonic electric field
 - Propagating in x-direction into an infinite half-plane of conducting media
- Non-dimensionalization: $x = L\tilde{x}$, $E = E_0\tilde{E}$

$$\frac{\partial^2 \tilde{E}}{\partial \tilde{x}^2} - 2i \left(\frac{L}{\delta}\right)^2 \tilde{E} + \left(2\pi \frac{L}{\lambda}\right)^2 \tilde{E} = 0 \tag{1}$$

Skin depth:
$$\delta = \sqrt{\frac{2}{\omega \sigma \mu}}$$



- Different regimes for the electric field depending on the terms $(L/\delta)^2$ and $(2\pi L/\lambda)^2$:
 - Electromagnetic waves, $\lambda \ll L$
 - Alternating current (AC), $\lambda \gg L$
 - High frequency, $\delta < L$
 - Low frequency, $\delta \gtrsim L$
 - Direct current (DC), $\delta \gg L$ (approximation $L \lesssim \delta/5$)
- Approximation of (1) for alternating current

$$\nabla^2 \vec{E} = \frac{2i}{\delta^2} \vec{E}$$



• Cylindrical coordinates, $r \in [0, R]$

$$\frac{1}{r}\frac{\partial}{\partial r}\left(r\frac{\partial E}{\partial r}\right) - \frac{2i}{\delta^2}E = 0$$

Current density:

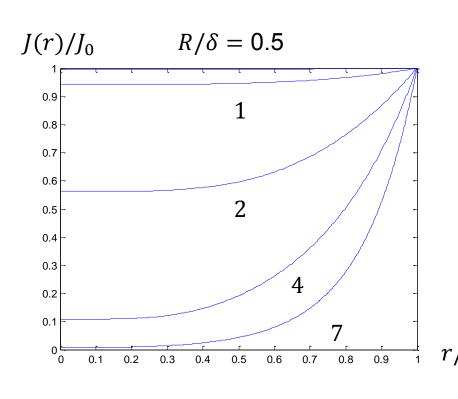
$$J(r) = J_0 \left| \frac{J_0 \left((1-i) \frac{r}{\delta} \right)}{J_0 \left((1-i) \frac{R}{\delta} \right)} \right|$$

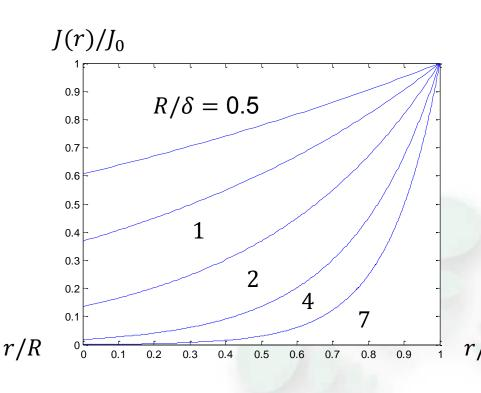
- $J_0(x)$ is zero order Bessel function of first kind
- Approximation yields: $J(r) \approx J_0 e^{-(R-r)/\delta}$



Exact solution

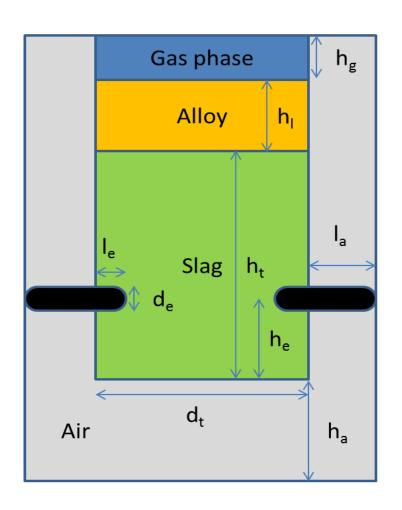
Approximate solution

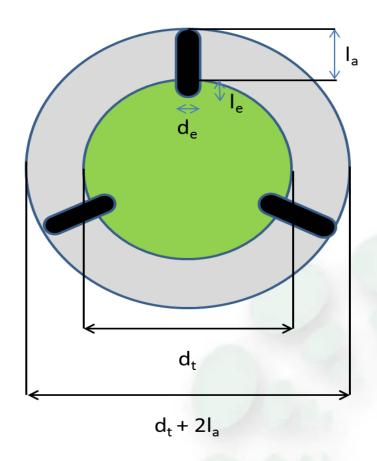




Geometry

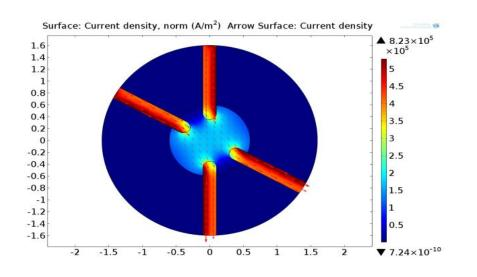


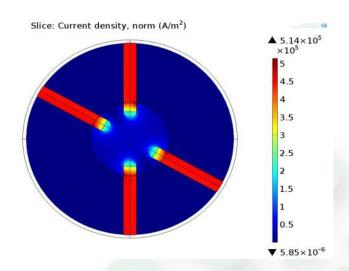






 2D modeling a challenge due to infinite electrode plates

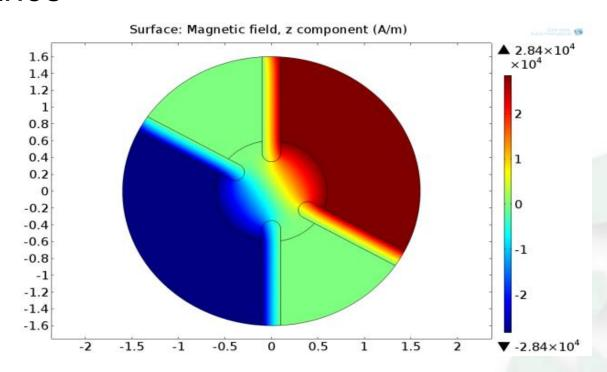




Effect vanishes for 3D model

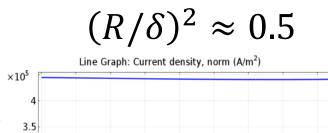


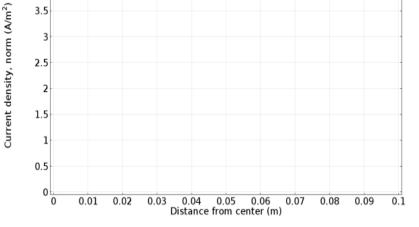
 Due to Ampère's law magnetic field is proportional to the current and independent on distance



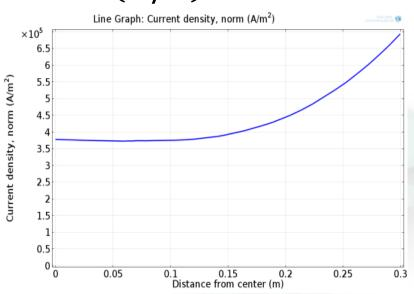


Current density along electrode radius



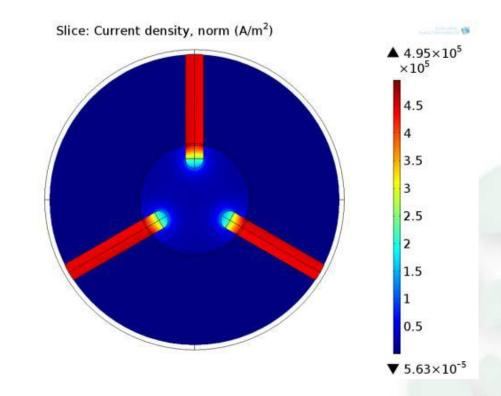


$$(R/\delta)^2 \approx 4$$





 Resistive loss (current density) in slag is almost half compared to two 1 phase electrode pairs



Conclusions



- Shown three different regimes
 - Electromagnetic waves
 - Alternating current
 - Direct current
- Identified the parameter $(L/\delta)^2$ for electrical scale-up
 - DC approximation is reasonable for $L \lesssim \delta/5$
- 2D AC simulation show unreasonable strong proximity effects